

Child Care Access

Cache County



The State of Child Care

Child Care Availability

# of home-based child care programs	67
# of center-based child care programs	9

Child Care Needs

Kids under 6 with all parents working	51%
Kids under 6 potentially in need of care	6,323
Total available child care spots	1,953
Remaining child care	

Child Care Subsidy Participation

for Cache, Summit, Morgan & Rich Counties

# of kids eligible for child care subsides	5,433
# of kids receiving child care subsidies	571

For every 3 kids in need of care, there is 1 licensed child care spot in Cache County.



The Cost of Care



Infant/Todo	dler Care:	\$8,735
Infant/Todo	dler Care:	\$8,735

Preschool-Age Care: \$7,538

Annual Total Cost: \$16,273

Median 4-Person Family Income: \$86,814

Percent of income spent 19%









Child Care Access Statewide




The Cost to Provide Care

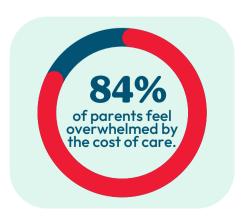
\$12.87/hour Average Provider Wage:

Average Provider Salary: \$26,770/year

On average, child care educators / make less than dogwalkers.

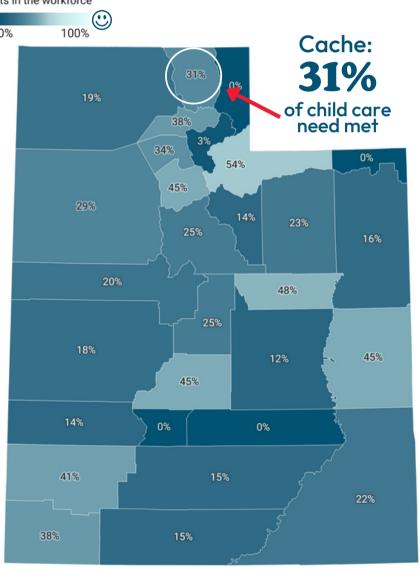


Utah's economy loses \$1.36 Billion each year due to lack of child care access.



Child Care Need Fulfilled by Licensed Child Care

Percentage of licensed child care slots divided by the number of kids under 6 with all available parents in the workforce



Source: Number of children under 6 with all available parents in the workforce by age group and county provided by the ACS 2021 5 year estimates Table B23008. Licensed child care data provided by the Utah Office of Child Care as of August 2023 and tabulated by Voices for Utah Children. • Created with Datawrapper



